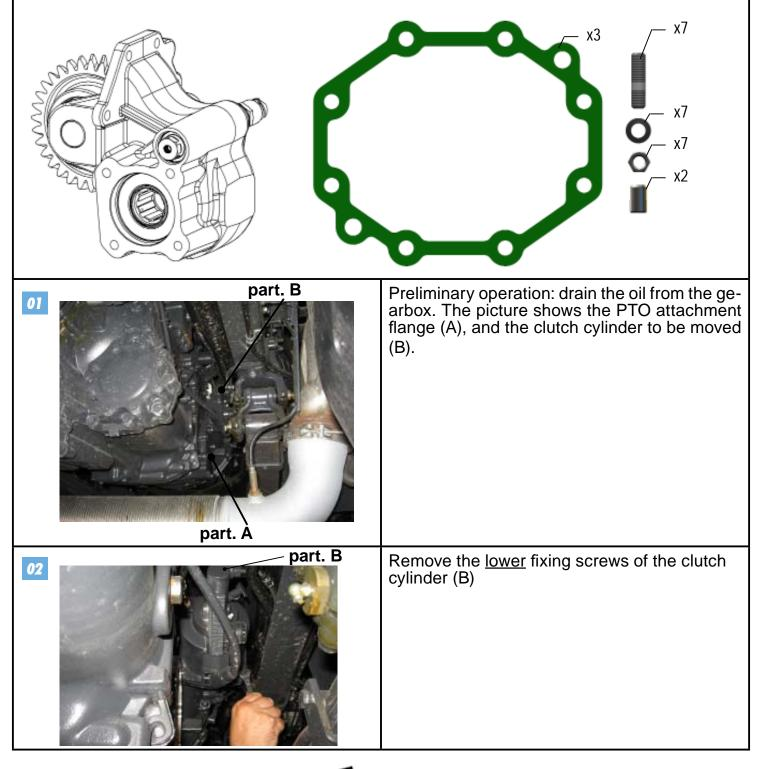
021211075 for gearbox SCANIA GRSO 905 021211076 for gearbox SCANIA GR875/905 and GRS895/905 MOUNTING KIT : 021465006



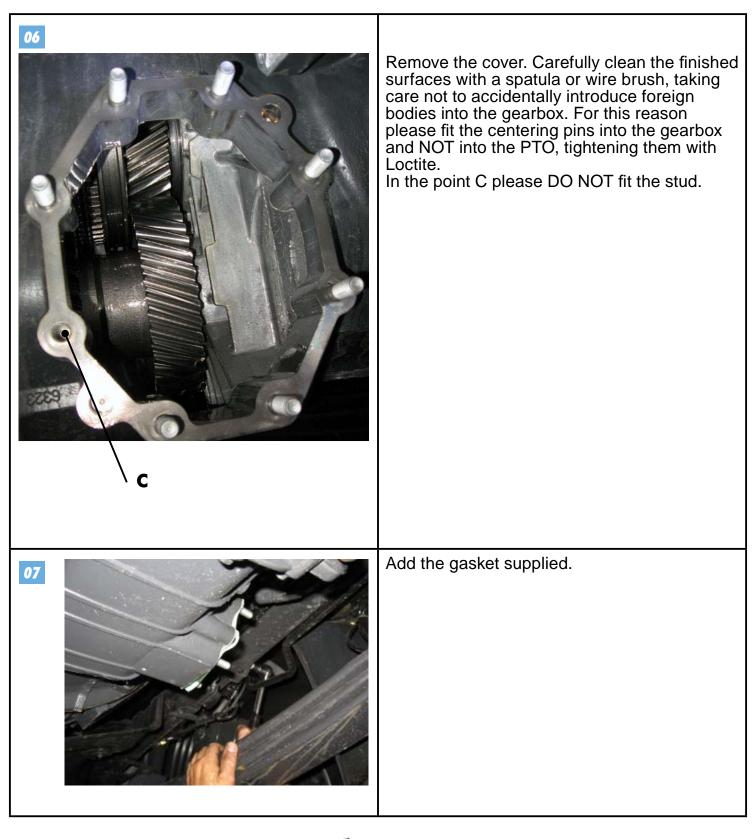




03 part. B rope or other support	Positioning yourself in the upper part of the ve- hicle, in the work zone, take a rope (or other support) and pass it around the clutch cylinder. Then fix it momentarily to the frame stringer of the vehicle.
frame stringer part. B	Seen from above there are a number of ob- structions adjacent to the clutch cylinder (B) and frame stringer of the vehicle before star- ting the assembly procedures.
part. E part. F	Unscrew the screws completely from the clutch cylinder and move it slightly (E), with great care, DO NOT REMOVE IT COMPLETELY. Turn the cylinder slightly, moving the obstruction of the tube (F), slowly

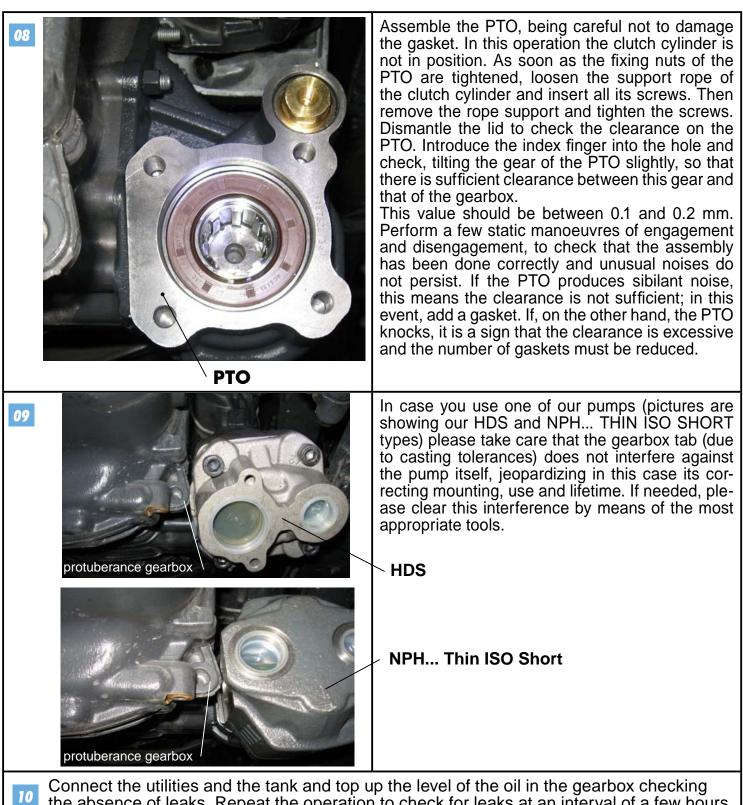


OH-E PTO-0012 / 10 02 22 / RV AA





OH-E PTO-0012 / 10 02 22 / RV AA



the absence of leaks. Repeat the operation to check for leaks at an interval of a few hours.



OH-E PTO-0012 / 10 02 22 / RV AA